

Mitigating nitrogen beyond the source with reactive barriers and bioextraction

Nils Volkenborn, Michael Doall, Chris Gobler





Treatment of Legacy Groundwater Nitrogen with Permeable Reactive Barriers to Mitigate Coastal Ocean Eutrophication



NYS Center for Clean Water Technology

FAR BEYOND Nils Volkenborn (CCWT PRB Research Coordinator) Jing-An Lin (PhD student) Stuart Waugh (Research Coordinator) Caitlin Asato (Analytical Lab Manager) Chris Gobler (CCWT Director) Hilary Brooks (CCWT Administration)

Ron Paulsen (CCE) Molly Graffam (CCE) Matt Sclafani (CCE)



Funding and Support



Department of Environmental Conservation

Hampton Hills Association Community Preservation Fund Town of Southampton Town of Brookhaven



Acknowledgements



NYS Center for Clean Water Technology Chris Gobler Jing-An Lin Stuart Waugh Ian Dwyer Frank Russo Caitlin Asato Hilary Brooks Jackie Collier Xinwei Mao Qingzhi Zhu



Ron Paulsen Molly Graffam Matt Sclafani Patrick Murray



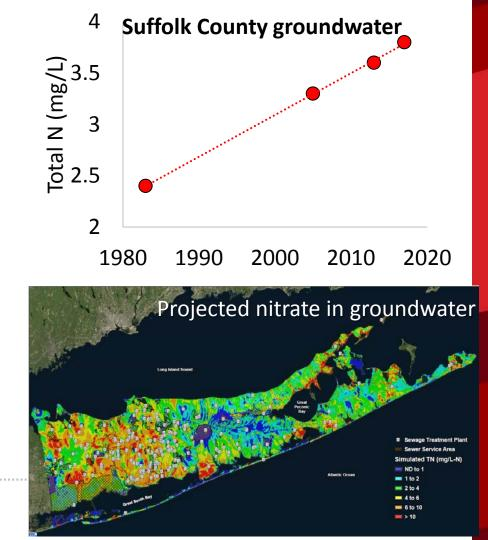






The problem: "Legacy Nitrogen"

• Over the past decades we have loaded Long Island's aquifers with **nitrogen**.

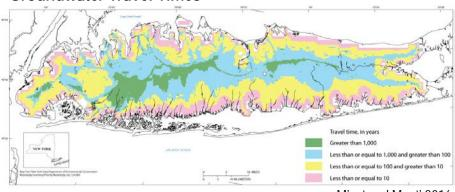




The problem: "Legacy Nitrogen"

- Over the past decades we have loaded Long Island's aquifers with Nitrogen.
- Eventually this groundwater will enter our coastal bays mainly through submarine groundwater discharge.
- Even if we would stop releasing N to Long-Island aquifers today, this "legacy nitrogen" will continue to seep into our coastal bays *for decades*.

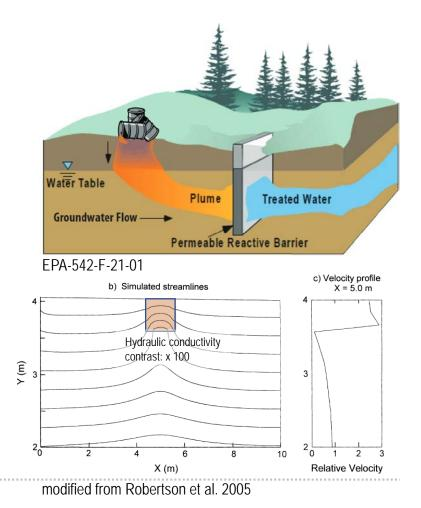






Permeable Reactive Barriers (PRBs) can be part of the cure

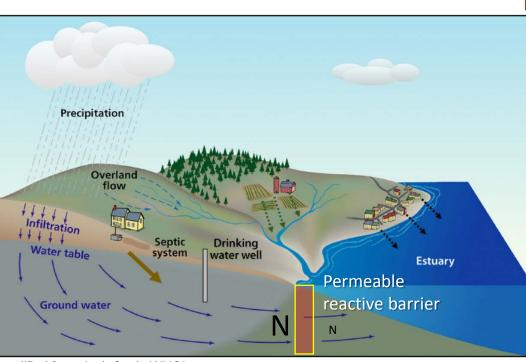
- PRBs are below-ground walls with "reactive media" that intercept groundwater flow along the natural hydraulic gradient.
- Due to their high hydraulic conductivity, they attract water from depth.
- Woodchip-based PRBs can efficiently remove nitrate from groundwater by providing a carbon source for denitrifying soil microbes (analogue to NRBs) (Robertson et al., 2008; Graffam et al. 2020).





PRB installations close to the shoreline has advantages

- N-loading to impaired surface water bodies is reduced soon after installation.
- Large volumes of groundwater can be treated at relatively shallow depths due to the vertical convergence of flow paths above heavy saltwater wedges.
- Other construction activities at the shoreline (e.g., bulkhead replacement) can be a cost-saving opportunity to integrate PRBs.

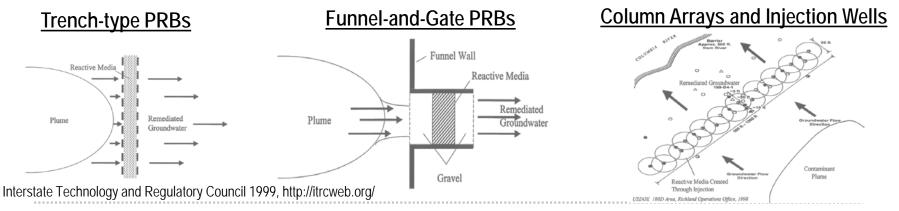


modified from Jack Cook, WHO



<u>NYS CCWT</u>: Provide science-based **recommendations on placement and site-specific PRB design** to optimize N-removal performance, while minimizing release of undesired secondary products and minimizing costs.

- Where is a PRB useful and effective?
- Design: trench, funnel-and-gate, woodchip column, or injection well arrays, composition of the reactive media? How thick, wide and deep?
- Cost-benefit (\$ per lbs N removed)



Scientific areas addressed by CCWT

- Preinstallation site characterization
- Nitrate-removal rates considering site-specific conditions (groundwater velocities, NOx concentrations)
- Matrix composition (carbon source, hydraulic conductivity and porosity of reactive media)
- Formation and fate of undesired secondary products (focus on greenhouse gasses and metals)


CCWT activities

- Laboratory flow-through column studies
- Monitoring in-ground systems (some in collaboration with CCE)
- Reaction-Transport Modelling (in collaboration with Christof Meile, UGA Athens)



* Stony Brook University

Long-term column experiment 2020-2021



- Woodchip-pea gravel mixtures aged in a PRB systems for 5-years:
- Oak vs pine vs oak-pine vs maple-cherry (n=3)

Experimental manipulation

- hydraulic retention times / velocities
- Nitrate concentrations
- Temperature

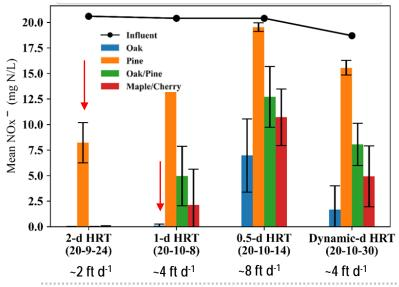
Monitoring

- N-removal
- Greenhouse gas formation
- Oxygen penetration into woodchip media



Nitrate Removal

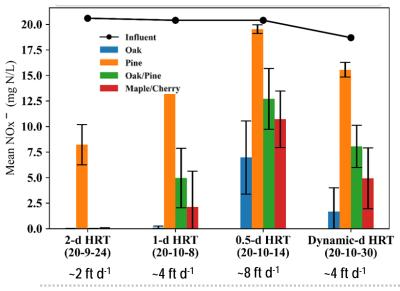
- Sustained N-removal by aged woodchips
- N-removal differs between woodchip media
- Effluent nitrate scales with HRT





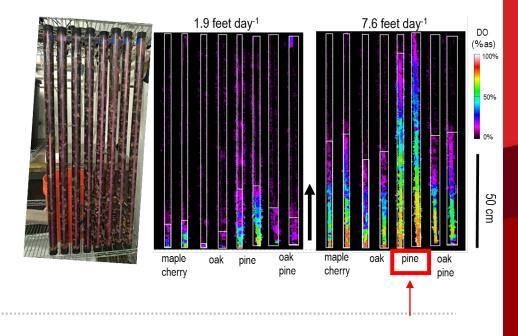
Nitrate Removal

- Sustained N-removal by aged woodchips
- N-removal differs between woodchip media
- Effluent nitrate scales with HRT



Long-term column experiment 2020-2021

Oxygen Penetration assessed by Planar Optode Imaging used to quantify the "loss" of anoxic media that prevents to denitrification at high velocities.

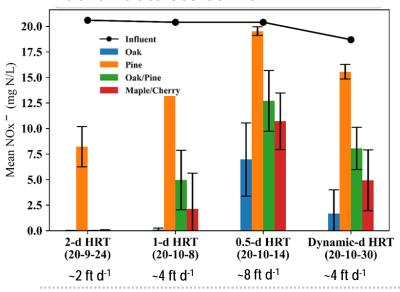




Pollution swapping!

Nitrate Removal

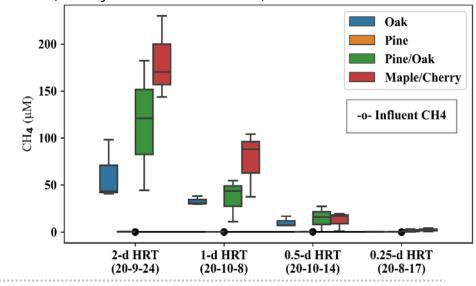
- Sustained N-removal by aged woodchips
- N-removal differs between woodchip media
- Effluent nitrate scales with HRT



Long-term column experiment 2020-2021

Methane formation when nitrate is depleted

Background methane fluxes of $< 50 \text{ mmol m}^{-2} \text{ day}^{-1}$ are within the range of methane fluxes from salt marshes (Al-Hay and Fulweiler 2020).

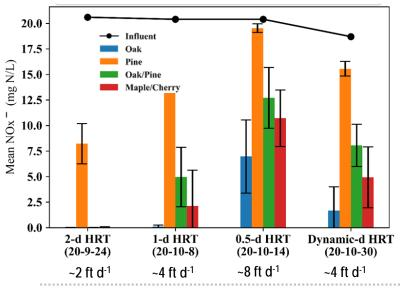




Nitrate Removal

FAR BEYOND

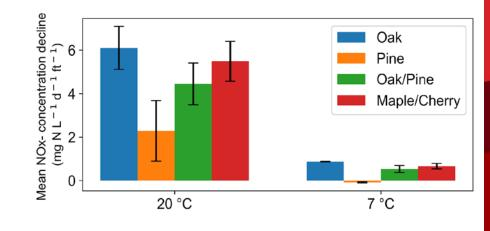
- Sustained N-removal by aged woodchips
- N-removal differs between woodchip media
- Effluent nitrate scales with HRT



Long-term column experiment 2020-2021

Adequate PRB thickness - temp. dependance

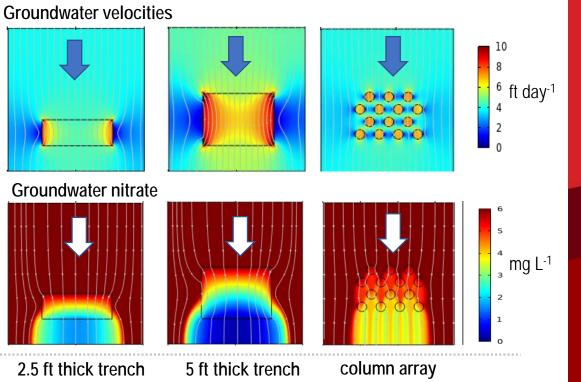
- Nitrate concentration decline: 4.5-6 mg L⁻¹ per ft of hardwood media at summer temperatures.
- Ideal PRB thickness can be modeled.





Model Simulations of different PRB designs

- Informed by laboratory experiments and measurements (biogeochemical rates, matrix properties)
- Informed by site-specific hydrological settings (groundwater velocities, soil hydraulic conductivity)
- Validation by performance monitoring of in-ground systems



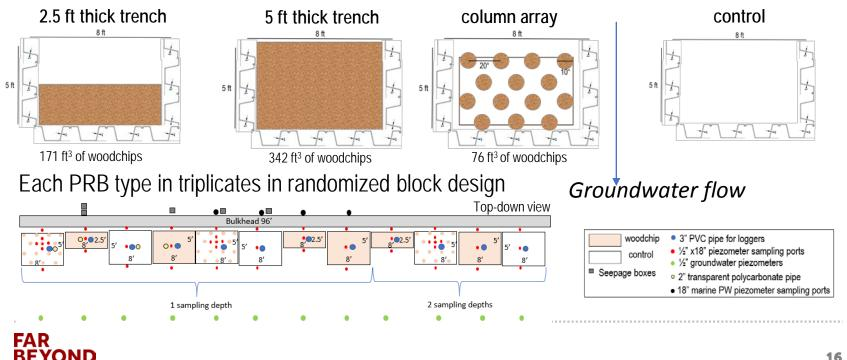


PRB installation: test cells behind a marine bulkhead at Hampton Bays (in collaboration with CCE)

Funding: CPF Town of Southampton, Hampton Hills Association

Testing different PRB designs

Based on O₂ penetration and N-removal data and modelling we predicted that a 2.5 ft thick trench PRB would be optimal for the Hampton Bays site (close to complete N-removal in summer; minimal methane prodiction).





Testing different PRB designs

Installation in September 2020

Bulkhead sheet perforated belowground



PRB installation: test cells behind a marine bulkhead at Hampton Bays (in collaboration with CCE)







PRB installation: test cells behind a marine bulkhead at Hampton Bays (in collaboration with CCE)

Testing different PRB designs

First sampling campaign in April 2020





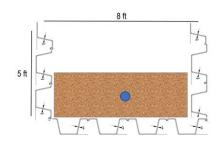


PRB installation: test cells behind a marine bulkhead at Hampton Bays (in collaboration with CCE)

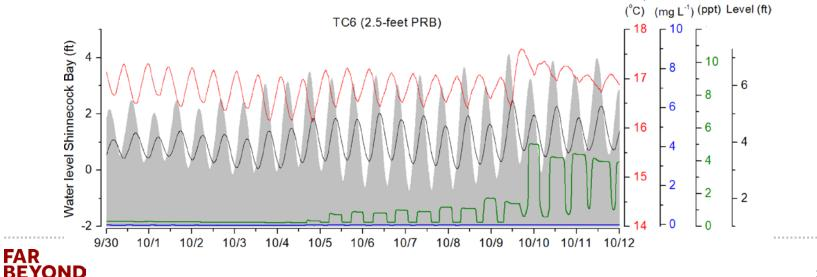
Temp

Hydrobiogeochemical dynamics in test cells:

- Slightly delayed and damped tidal amplitude (4 ft in bay, 2 ft in test cells)
- Continuously anoxic conditions in PRB center (2.5ft and 5 ft)
- Occasional seawater intrusion



Water





PRB installations: PRB test cells behind a marine bulkhead at Hampton Bays (in collaboration with CCE)

Nitrate Removal:

- Both trench-type test cells remove all incoming nitrate.
- Column-type test cells remove most of the incoming nitrate.
- No nitrate removal in control cells.

Next steps: Column 2.5-ft 5-ft 20 20 20 Continue seasonal upstream monitoring 15 15 15 within Formation and fate of downstream secondary products 10 10 10 (methane, dissolved iron) 5 5 5 Performance over the tidal cycle 0 0 2 7 っ upstream FAR within REYOND April 2021 data downstream



Other existing and upcoming PRB pilot installations:

- Georgica Pond Carbon Array (groundwater flow dictated by open and closing of the pond)
- Accabonac Harbor: Dual-zone PRBs to treat groundwater dominated by ammonia, not nitrate: Oxygen injection, Oxygen Releasing Compounds
- Comprehensive site-investigation at **Shirley Beach** to decide which type of PRB is most suited (DEC, Town of Brookhaven)

Pending Applications

• Injection wells at Lake Agawam (CPF funding, Town of Southampton)





Summary

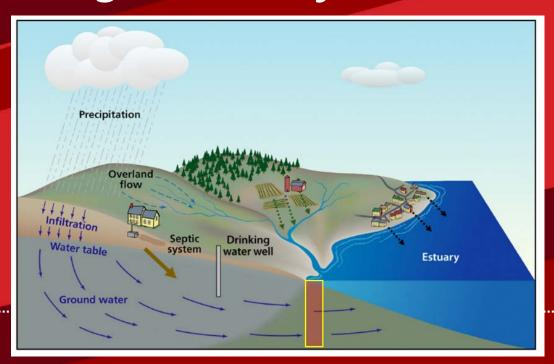
- Strategically placed PRBs are an additional tool in the toolbox to **remove legacy nitrogen** with immediate reductions of N-input to coastal waters.
- They must be properly designed at suitable sites to be effective.
- Based on construction costs and assuming a 20+year lifetime of a PRB, we estimate a cost of \$25 per lbs N removed, which is within the range of other mitigation strategies and likely outweighs the "costs of doing nothing".

<u>Outlook</u>

- Find sites and secure funding for additional PRB installations
- Determine fate of secondary products (i.e., how much of the methane formed in PRB media will reach the atmosphere)
- Improve reaction-transport models (deep water attraction, O2 penetration, biogeochemical reaction networks)



What can be done once N has been discharged to surface waters?





Bioextraction

Seaweeds

Bivalves



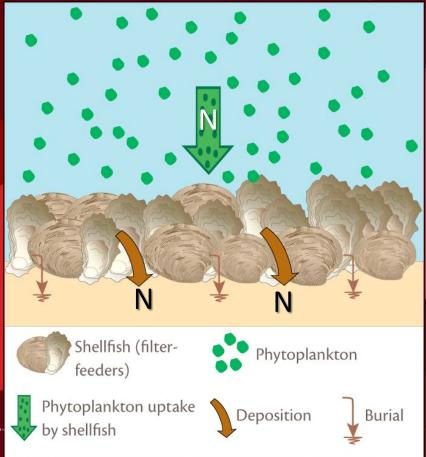




FAR

BEYOND

Bivalves assimilate N as they feed, turn it into new tissue, and transfer it to sediments where it may denitrify.



Symbols courtesy of the Integration and Application Network (www.ian.umces.edu/symbols/), University of Maryland Center for Environmental Science.

Seaweeds assimilate N and modify water quality



CO₂



Seaweeds for all seasons

Kelp, December - May

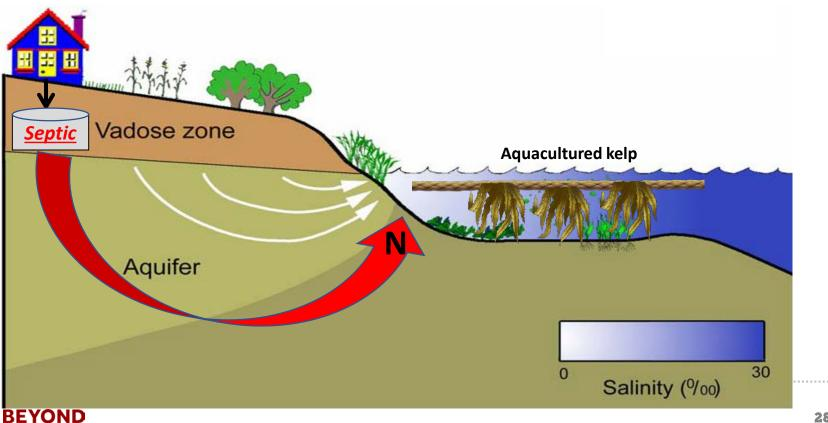
Ulva, March - October

Gracilaria, June - October

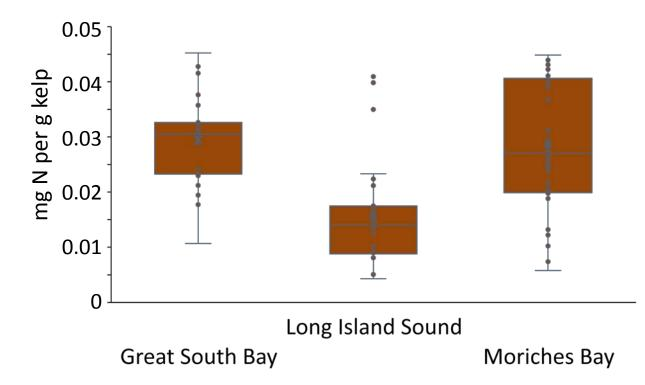




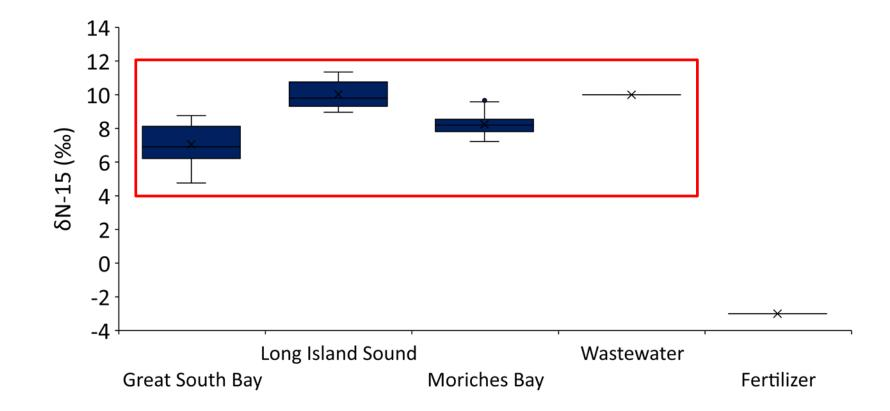
Bioextraction with seaweeds: Use of seaweeds to remove N released into the environment



Nitrogen content of kelp per site – more N removed at sites with more N in the water



Tracing N sources in kelp via isotopes - where is the N coming from?



Seaweeds assimilate N and modify water quality

Compounds that fight HABs pH lowering CO_2



Seaweeds (Kelp, *Ulva, Gracilaria, Porphyra*) improve water quality beyond N

Protect bivalves against ocean acidification

- Young, C. S., & Gobler, C. J. 2018. Biogeosciences
- Young, C. S., Sylvers, L. H., Tomasetti, S. J., Lundstrom, A., Schenone, C., Doall, M. H., & Gobler, C. J. 2022. Frontiers in Marine Science.

Combat harmful algal blooms

- Tang and Gobler, 2011, Harmful Algae
- Tang et al., 2014, Journal of Applied Phycology
- Sylvers and Gobler, 2021, Harmful Algae
- Bennitt et al., 2022, Journal of Applied Phycology



The New York Times

Account ~

The Johnny Appleseed of Sugar Kelp

The quest of a Long Island seaweed farmer to make kelp the next kale.

Michael Doall, Associate Director of Aquaculture and Shellfish Restoration

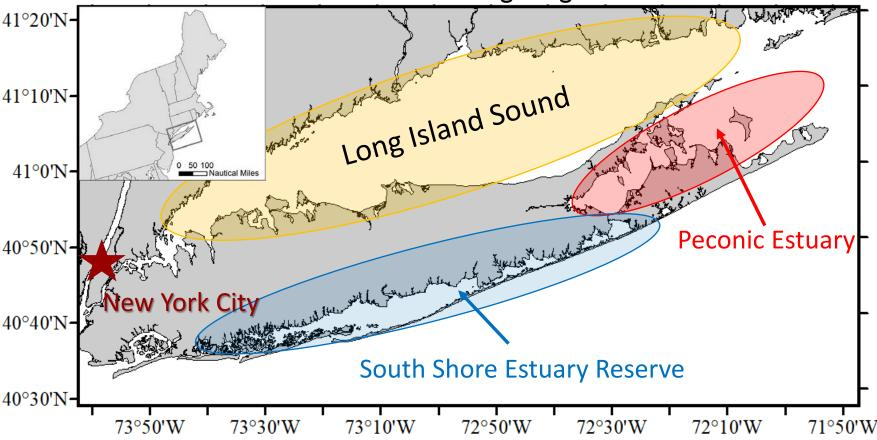




Shallow water cultivation of sugar kelp Saccharina latissimi: Diversifying Long Island oyster farms and getting kelp into areas most in need of nutrient bioextraction Michael Doall*, Brooke Morrell, Tim Curtin, Christopher Gobler School of Marine & Atmospheric Sciences, Stony Brook University

michael.doall@stonybrook.edu

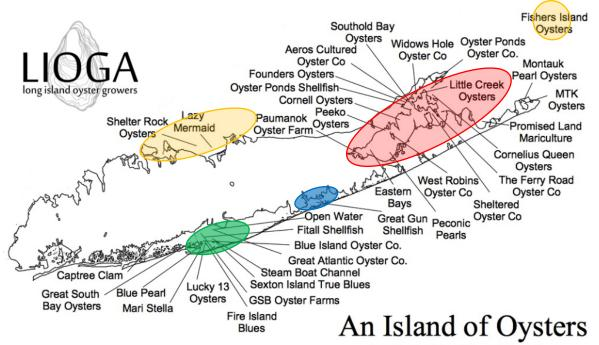
In New York, commercial mariculture is occurring in the three main estuaries surrounding Long Island



NY mariculture is one crop - Oysters

NY mariculture industry composed of small owner-operated oyster farms, less than 10 acres in size.

51 farms reported production of ~ 6 million oysters in 2019



Fresh, Sustainable and Local

 Growing interest among NY oyster farmers in growing sugar kelp (*Saccharina latissima*) to diversify crops and create added revenue streams.



 Growing interest among NY oyster farmers in growing sugar kelp (*Saccharina latissima*) to diversify crops and create added revenue streams.

 Growing interest among coastal managers and environmental groups in using kelp farming for nutrient bioextraction to combat the negative impacts of eutrophication





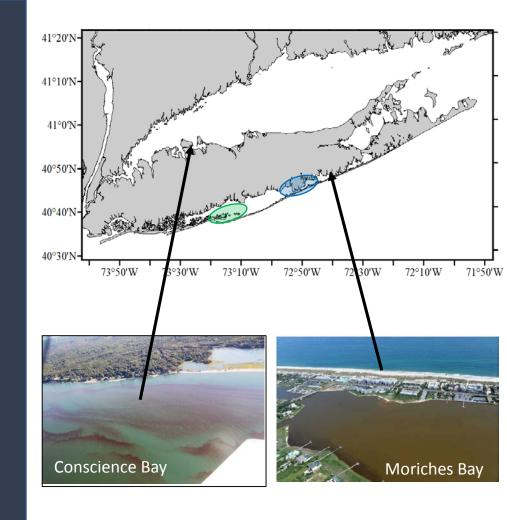
Shallow water – A limitation for NY kelp farming?

 Many NY oyster farms are in shallow waters (<10 ft), particularly in the South Shore Estuary.



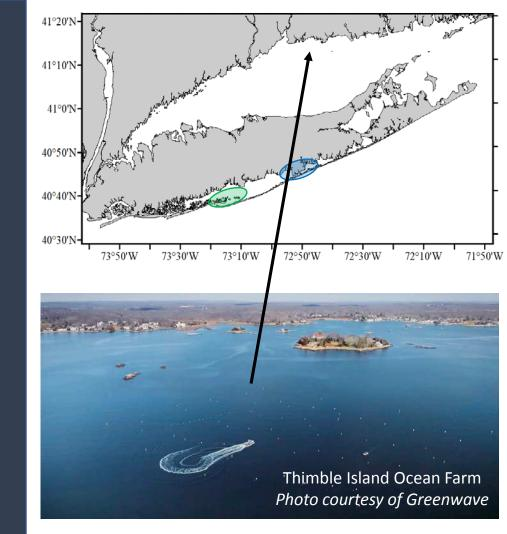
Shallow water – A limitation for NY kelp farming?

- Many NY oyster farms are in shallow waters (<10 ft), particularly in the South Shore Estuary.
- Shallow bays often are often most impacted by eutrophication.



Shallow water – A limitation for NY kelp farming?

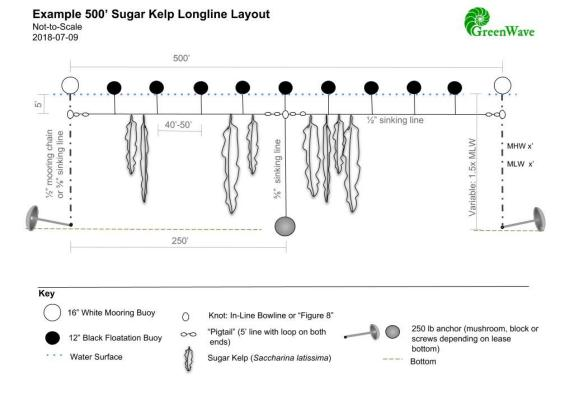
- Many NY oyster farms are in shallow waters (<10 ft), particularly in the South Shore Estuary.
- Shallow bays with low flushing are most impacted by eutrophication
- Kelp farming typically done in deep waters (>18 ft)
- Conventional wisdom is that you can't grow kelp in shallow water
 - Higher biofouling and grazing
 - Higher water temps
 - Lower growth





Line Installation & Seeding

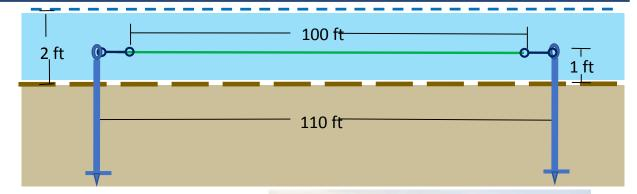
Standard longline method (suspended lines) Lines suspended a fixed distance below the surface

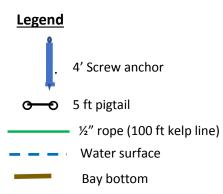






Staked line method used in waters <4 ft Lines staked a fixed distance above the bottom



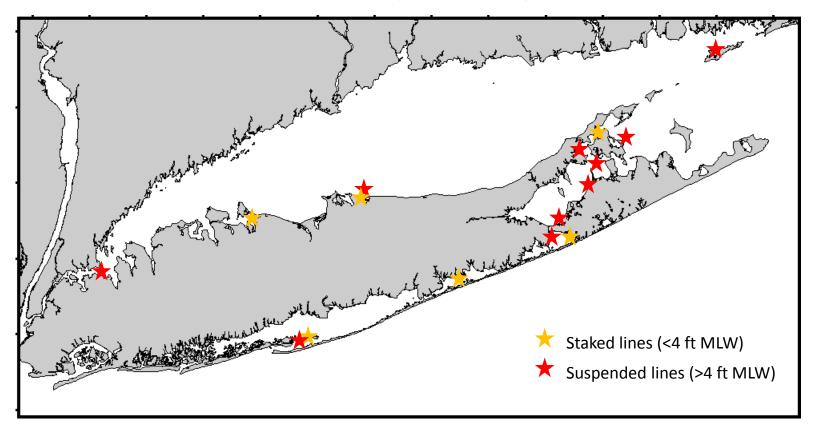









Kelp cultivation experiments at 16 locations over 4 growing seasons (2019-2022)





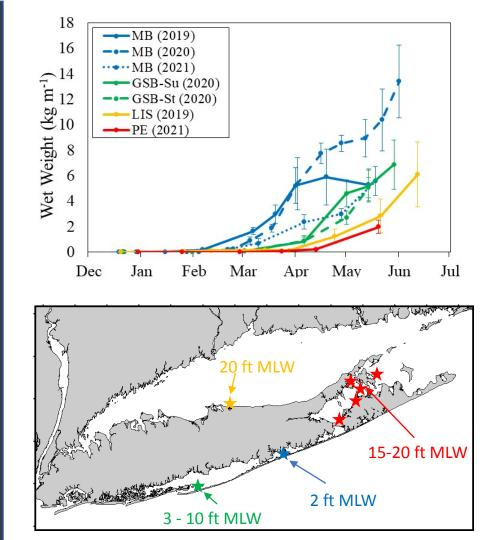
Crop Yields



Reproducible Success in Shallow Waters

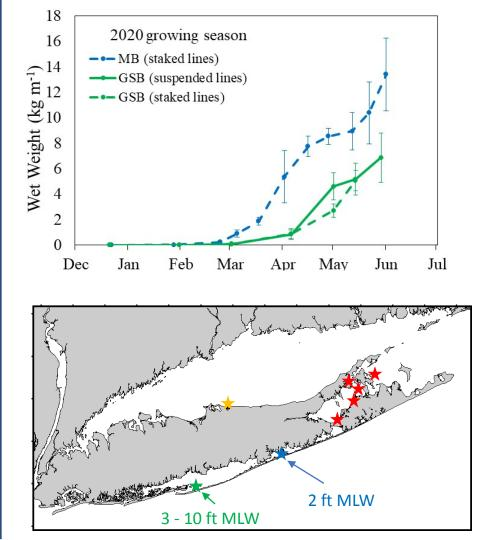
<u>Crop Yields – Shallow vs Deep</u>

- Highest yields across sites and years in the shallowest location (2 ft MLW)
 - Line yields 9 lb ft⁻¹ (13.4 kg m⁻¹)
 - Kelp blades over 12 feet long
- Shallow locations had higher kelp growth early in season
- Shallow locations also experienced earlier onset of deterioration from fouling, grazing, and senescence
 - Warmer water temperature
 - Blades touching bottom




<u>Crop Yields – Shallow vs Deep</u>

- Differences in kelp growth between sites reflect environmental differences rather than differences in cultivation method (staked vs. suspended lines)
 - Similar growth between shallow and staked lines within sites




<u>Crop Yields – Shallow vs Deep</u>

- Differences in kelp growth between sites reflect environmental differences rather than differences in cultivation method (staked vs. suspended lines)
 - Similar growth between shallow and staked lines within sites
- Very high growth in deep water (~40 ft) in the East River in Bronx, NY



Crop Yields – Shallow vs Deep

- Differences in kelp growth between sites reflect environmental differences rather than differences in cultivation method (staked vs. suspended lines)
 - Similar growth between shallow and staked lines within sites
- Very high growth in deep water (~40 ft) in the East River in Bronx, NY
- Deeper water areas with slower growth, like the Peconic Estuary, have lower nutrient levels.

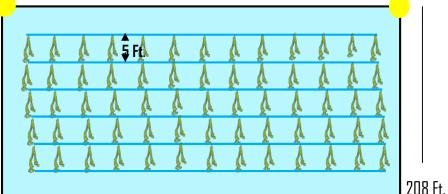


Implications of shallow-water kelp farming

 Potential for high crop yields in areas with oyster farms and in areas most in need of nutrient bioextraction



HYPOTHETICAL ONE-ACRE SUGAR KELP FARM DESIGN IN SHALLOW WATERS (MORICHES BAY, GREAT SOUTH BAY)



- Assume 40, 200-foot kelp lines @ 5-foot spacing
- Assume 4 to 9 lbs per foot at peak biomass
- 800 to 1,800 lbs per line x 40 lines =

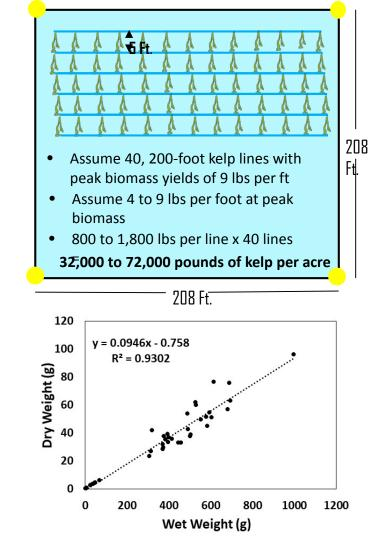
32,000 to 72,000 pounds of kelp per acre

208 Ft.

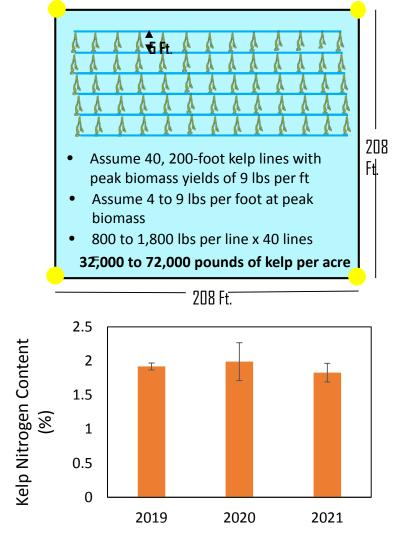


Nutrient Bioextraction

- Crop yields (fresh weight) = 32,000 to 72,000 lbs per acre
- Crop yields (dry weight) = 3,026 to 6,811 lbs per acre



- Crop yields (fresh weight) = 32,000 to 72,000 lbs per acre
- Crop yields (dry weight) = 3,026 to 6,811 lbs per acre
- Nitrogen content of kelp tissue at peak biomass = 1.83% to 1.99%



- Crop yields (fresh weight) = 32,000 to 72,000 lbs per acre
- Crop yields (dry weight) = 3,026 to6,811 lbs per acre
- Nitrogen content of kelp tissue at peak biomass = 1.83% to 1.99%
- Nitrogen removed = 55.4 to 135.5lbs N per acre



- Crop yields (fresh weight) = 32,000 to 72,000 lbs per acre
- Crop yields (dry weight) = 3,026 to6,811 lbs per acre
- Nitrogen content of kelp tissue at peak biomass = 1.83% to 1.99%
- Nitrogen removed = 55.4 to 135.5lbs N per acre
- Annual nitrogen removal equivalent to 5 to 11 innovative/alternative septic systems



Acknowledgements

Collaborators:

- Greenwave
- Gobler Lab
- Partner oyster farms

Funding from:

- USDA Specialty Crop Block Grant Program / New York Farm Viability Institute
- New York Sea Grant
- Suffolk County
- Long Island Sound Study
- NYSDEC

Great Gun Shellfish Lucky 13 Oysters **Peconic Gold Oysters East End Oysters** Widows Hole Oysters **Fishers Island Oysters** Shellworks Gaiergy Harbor Lights Aeros Cultured Oyster Co. Violet Cove Oysters Schinnecock Kelp Farmers

Thank you!